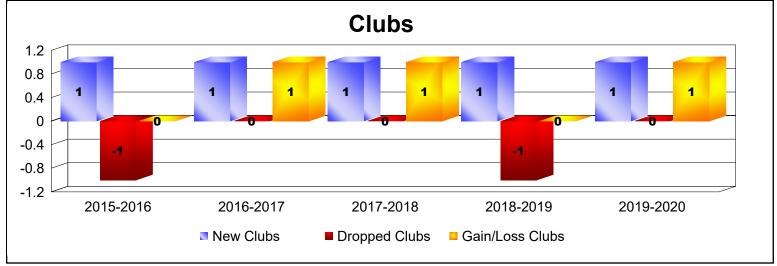
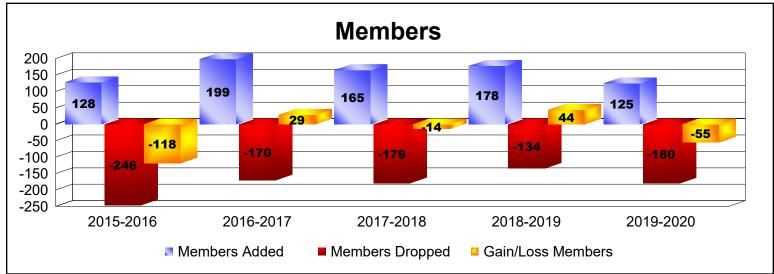
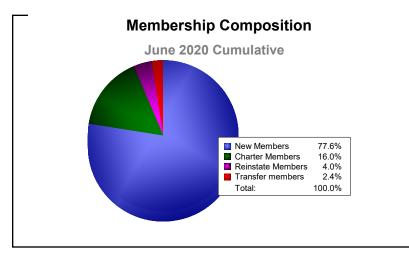
District 310 C

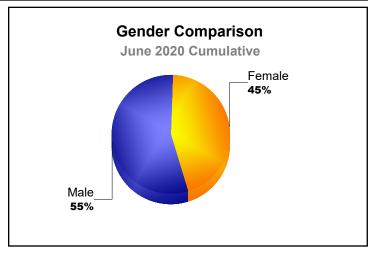
As of June 2020 Cumulative

Year	New Clubs	Dropped Clubs	Gain/ Loss Clubs	New Members	Charter Members	Reinstate Members	Transfer Members	Total Member Added	Total Members Dropped	Gain/ Loss Members
2015-2016	1	-1	0	81	24	21	2	128	-246	-118
2016-2017	1	0	1	151	31	16	1	199	-170	29
2017-2018	1	0	1	128	27	8	2	165	-179	-14
2018-2019	1	-1	0	137	31	10	0	178	-134	44
2019-2020	1	0	1	97	20	5	3	125	-180	-55
Average	1	0	1	119	27	12	2	159	-182	-23









MBR0065 Page 1 of 1 7/7/2020 3:42:50AM